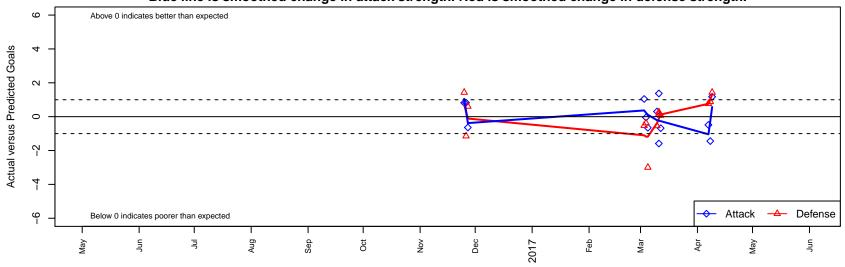
Players Elite B00

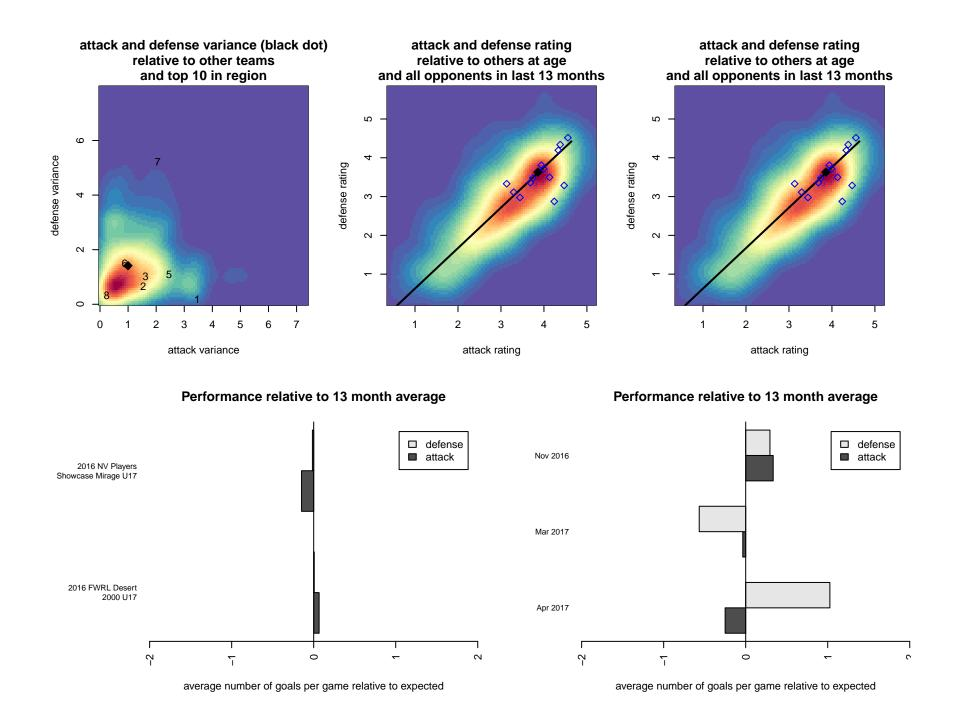
Players SC Las Vegas, NV B00 total strength=1880 attack=47.51 defense=37.63 alt names used: Venues played:
PLAYERS SC 00 ELITE BOYS 2016 FWRL Desert 2000 U17
PLAYERS SC PLAYERS 00 BOYS ELITE (NV) 2016 NV Players Showcase Mirage U17

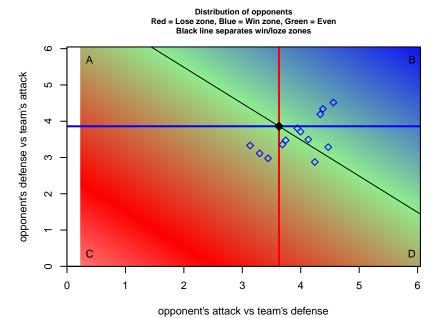
Players Elite B00

Dots are actual minus expected GF (blue circles) and GA (red triangles).

Blue line is smoothed change in attack strength. Red is smoothed change in defense strength.







olot. A=Neither has attack advantage, B=Opponent has both attack and defense advantage, C=Opponent has both attack and defense disadvantage, D=Both have

date	home		away		venue	pred.home	pred.away
2017-04-09	CCV Stars Black B00	1	Players Elite B00	3	2016 FWRL Desert 2000 U17	2.43	1.82
2017-04-08	Valparaiso United B00	0	Players Elite B00	1	2016 FWRL Desert 2000 U17	0.88	2.44
2017-04-07	Sereno White B00	1	Players Elite B00	1	2016 FWRL Desert 2000 U17	1.77	1.49
2017-03-12	Kingdom SC Red B00	1	Players Elite B00	1	2016 NV Players Showcase Mirage U17	1.07	1.68
2017-03-11	Davis Legacy Red B00	1	Players Elite B00	0	2016 NV Players Showcase Mirage U17	1.27	1.59
2017-03-11	Players Elite B00	2	FC Dallas Premier B00	2	2016 NV Players Showcase Mirage U17	0.63	2.14
2017-03-10	Players Elite B00	1	Marin FC Blue B00	3	2016 NV Players Showcase Mirage U17	0.70	2.46
2017-03-05	Players Elite B00	0	Downtown LVSC Academy B00	5	2016 FWRL Desert 2000 U17	0.65	2.00
2017-03-04	Players Elite B00	3	La Roca Futbol Club Premier B00	2	2016 FWRL Desert 2000 U17	3.05	1.62
2017-03-03	Players Elite B00	2	Sparta United Premier B00	2	2016 FWRL Desert 2000 U17	0.96	1.47
2016–11–27	Players Elite B00	1	Scottsdale Blackhawks B00	0	2016 FWRL Desert 2000 U17	1.64	0.61
2016–11–26	Las Vegas Sports Academy Red B00	2	Players Elite B00	3	2016 FWRL Desert 2000 U17	0.85	2.17
2016–11–25	SC del Sol B00	0	Players Elite B00	2	2016 FWRL Desert 2000 U17	1.43	1.18